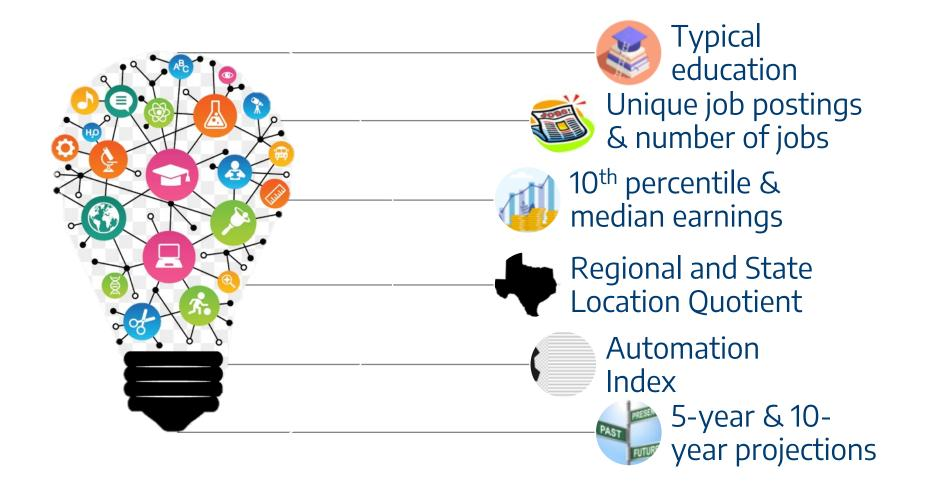
Regional Labor Market Insights



Identifying Key Occupations: Target Index



Considerations for Identifying Key Occupations:

Detailed information about Target Index factors:

- Typical Education Requirements: Less than a bachelor's degree but at least some college
- Job Growth Projection: Positive 5-year and 10-year job growth projections
- Earnings:
 - Entry-level earnings (10th percentile) meets or exceeds the region's living wage
 - Median earnings exceeds the region's living wage
- Automation Risk: Automation index around or below average (not likely for a computer to do the job)
- Relative Demand: Location quotient at or above average
- Regional Importance: Job identified by Texas Workforce Commission or other regional entity
- Demand: Positive and growing unique job postings

Several of the Target Index factors are displayed on the key occupation snapshot slides.



Key Occupation: EXAMPLE

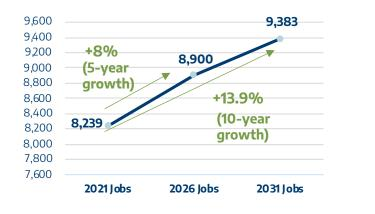


Texas Association of Community Colleges

Region:

Unique Job Postings:

Job Growth Projections



Job Growth Projections show:

- The number of jobs in 2021
- Projected number of jobs in 2026
- Projected number of jobs in 2031
- The 5-year projected growth rate
- The 10-year projected growth rate

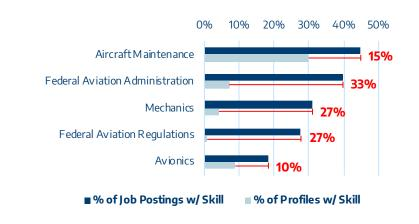
Annual Earnings



Annual Earnings show:

- Reported Earnings for the occupation from government sources, primarily the BLS's OES dataset
- Advertised Earnings for salary information provided by the company or entity advertising a position through a job posting

Top Skills Gaps



Top Skills Gaps show:

- % Job Postings with Skill: the proportion of job postings with the skill requested by companies (skills in demand)
- % Profiles with Skill: the skills workers post on social media profiles and resumes, such as LinkedIn (skills in supply)
- Skills Gap: the difference in company-demanded skills and worker-supplied skills. A skills gap indicates a potential shortage for the skill in the region.

Key Occupation: EXAMPLE

Texas Association of Community Colleges

Unique Job Postings: Region: Top Employers show: Automation Risk shows: **Common Qualifications show: Top Industry Sectors show:** the employers posting the an occupation's risk of being affected by use of the most common and in-demand the industries most associated computers using the following: skills found in job postings highest number of jobs with job postings • % of time spent on high-risk work % of time spent on low-risk work # of high-risk jobs in compatible occupations Overall industry automation risk **Automation Risk Common Qualifications Top Industry Sectors Top Employers** State of Texas Security Clearance Transportation and Warehousing . Secret Clearance Manufacturing **Global Medical Response** 101.2 • • Public Administration Security Identification Display Area Airbus . Health Care and Social Assistance Gulfstream Aerospace (SIDA) Badge • Average **Airport Security Clearance** Professional, Scientific, and Technical 200 Textron 100 0 **Top Secret-Sensitive Compartmented** Services Information (TS/SCI Clearance)

Career Maps: Similarity Model

• First Step: Key Occupations are matched to Starter & Advancer Occupations by analysis of common skills & gaps.



- Next Step: Skills Gap Analysis
- Final Step: Career Map Development

West Texas



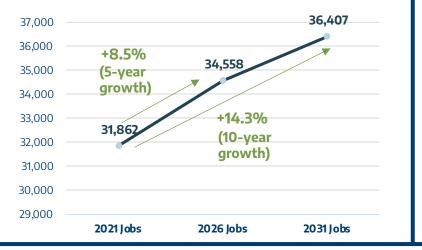
Unique Job Postings: 38,084

Annual Earnings



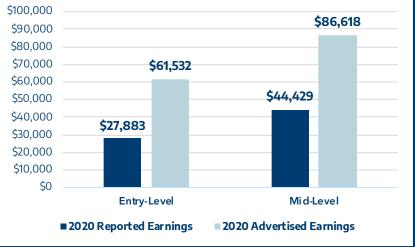
Community Colleges





Common Qualifications

- Commercial Driver's License (CDL)
- Tanker Endorsement
- Hazmat Endorsement
- **Doubles Endorsement**
- **Triples Endorsement**



Commercial Driving 5% Flatbed Truck Operation 3% Pre-Trip And Post-Trip Vehide Inspections 3% Forklift Truck 2% Freight Handling 2% % of Job Postings w/ Skill % of Profiles w/ Skill

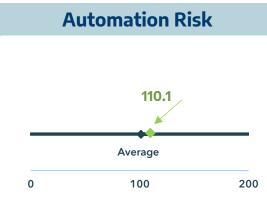
Top Skills Gaps

Top Industry Sectors

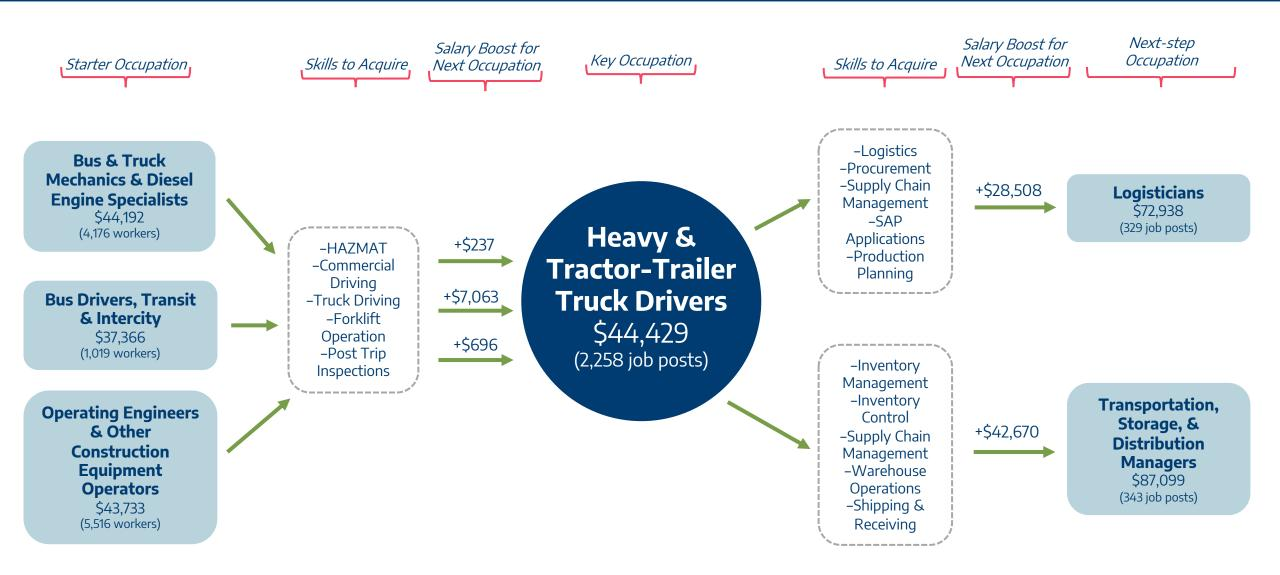
- Transportation & Warehousing ٠
- Retail Trade •
- Wholesale Trade ٠
- Mining, Quarrying, & Oil & Gas ٠ Extraction
- Manufacturing •

Top Employers

- Chalk Mountain Services
- Active USA ٠
- US Xpress
- Schneider National
- Ryder ٠







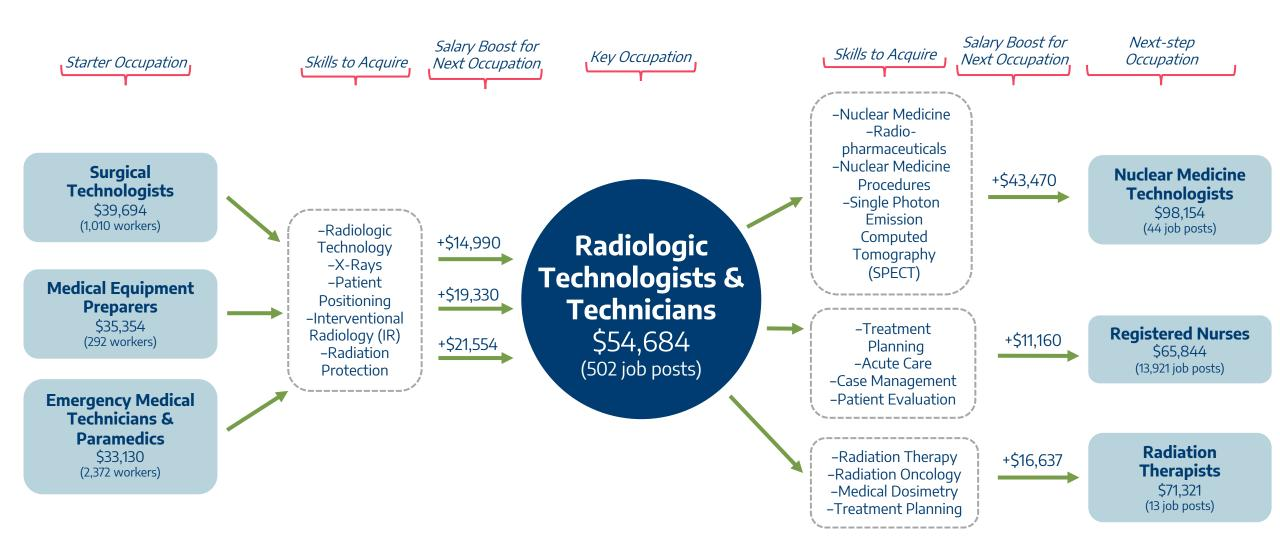
Texas Association of Community Colleges

Top Skills Gaps Job Growth Projections Annual Earnings \$100,000 0% 20% 60% 80% 100% 1,940 \$87,246 1.922 \$90,000 \$80,614 Radiology \$80,000 1,920 35% 1,905 +2.6% \$70,000 \$54,684 (5-year Radiography 1,900 \$60.000 33% growth) \$50,000 +3.5% Basic Life Support \$34,358 1,880 \$40,000 36% (10-year \$30.000 1,857 growth) 1,860 Radiation Protection \$20,000 23% \$10,000 1,840 Patient Positioning 16% \$0 Mid-Level Entry-Level 1,820 ■ % of Job Postings w/ Skill % of Profiles w/ Skill 2020 Advertised Earnings 2021 Jobs 2026 Jobs 2020 Reported Earnings 2031 Jobs **Common Qualifications Automation Risk Top Industry Sectors Top Employers** American Registry Of Radiologic Health Care and Social Assistance Covenant Health . Technologists (ARRT) Certified Tenet Healthcare • 94.1 Certified Radiologic Technologist/Technician ٠ The Hospitals of Providence . **Registered Technologist** Steward Health Care System Average • Certified Medical Technologist ٠ HCA Healthcare 0 100 200 Industry Radiography Radiation Safety Personnel

Unique Job Postings: 1,288

Source: Lightcast, formerly Emsi Burning Glass, 2022





Thank you!



Ray Martinez III, J.D. ray.martinez@tacc.org

For technical questions:



Kristina Flores, Ph.D. kflores@tacc.org



Texas Association of Community Colleges <u>https://tacc.org/</u>



Texas Success Center https://tacc.org/tsc