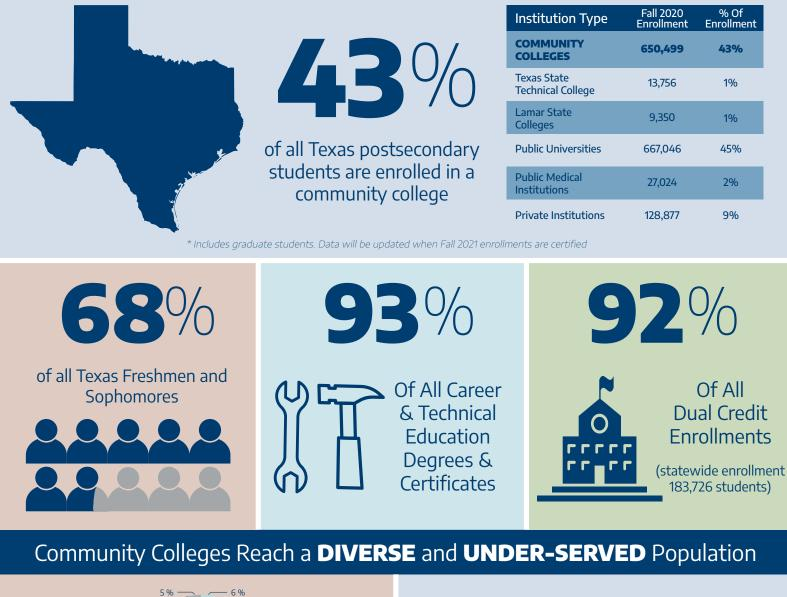
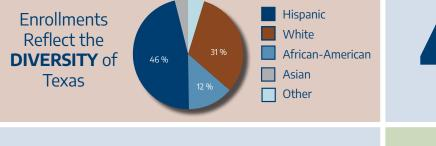


### TEXAS COMMUNITY COLLEGES SERVE THE STATE AT SCALE



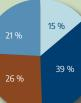




Of Texas Credentials Awarded to **ECONOMICALLY DISADVANTAGED** Students

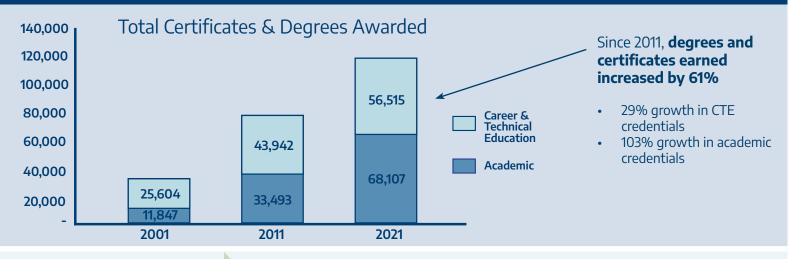
70% Of ALL MINORITY Freshmen & Sophomores in Higher Education







### Community colleges meet the needs of a **GROWING** Texas



Texas Community Colleges Provide a **PATHWAY** to Universities **70**% **34**% Of All FY2019 bachelor's degree graduates had **some transfer credits** from a two-year college

Of All FY2019 bachelor's degree graduates had **more than 30** transfer credit hours from a two-year college

### **ACCESS** to Higher Education Is Our Mission

# Texas ranks top 5 in **AFFORDABILITY**

Average Tuition & Fees Public, two-year, 30 SCH

Rank	State	\$\$\$
1	California	\$1,271
2	New Mexico	\$1,705
3	Arizona	\$2,161
4	TEXAS	\$2,259
5	North Carolina	\$2,504
**National Avg.		\$3,313

#### Graduates finish with LESS DEBT

Texas Average Graduate Debt

Institution	% of students with debt	Average debt
COMMUNITY COLLEGES	28%	\$15,625
Public University	56%	\$25,101

## Texas remains **ACCESSIBLE**

Debt as % of First-Year Wages for Graduates

Institution	Percent
COMMUNITY COLLEGES	37%
Public Universities	58%

INFOGRAPHIC DATA SOURCE: Texas Higher Education Coordinating Board Almanac 2021

For more information visit our website and follow us on Twitter

tacc.org y @TACC\_NEWS