# Texas Transfer Students The Policy Landscape and Predictors of Vertical Transfer

**Chris Fernandez, TACC** Director of Policy Analysis Virtual Transfer Advising Institute 5/17/2022



#### **Outline**



- TACC transfer research
- TX transfer landscape
- Survey on Fall 20 transfer
- Suggested implications
- Q&A/Discussion

#### **TACC Transfer Research**



- 1. Texas transfer efficiency
- 2. Texas transfer landscape
- 3. Texas transfer student survey



### **Texas Transfer Efficiency**

~80K public bachelor's grads with CC credit

X

9.8 avg credits not transferred per grad

X


\$449 TX public 4yr avg expense per credit hour

\$350 million annually (\$270 million tuition & fees)



### **Texas Transfer Landscape**

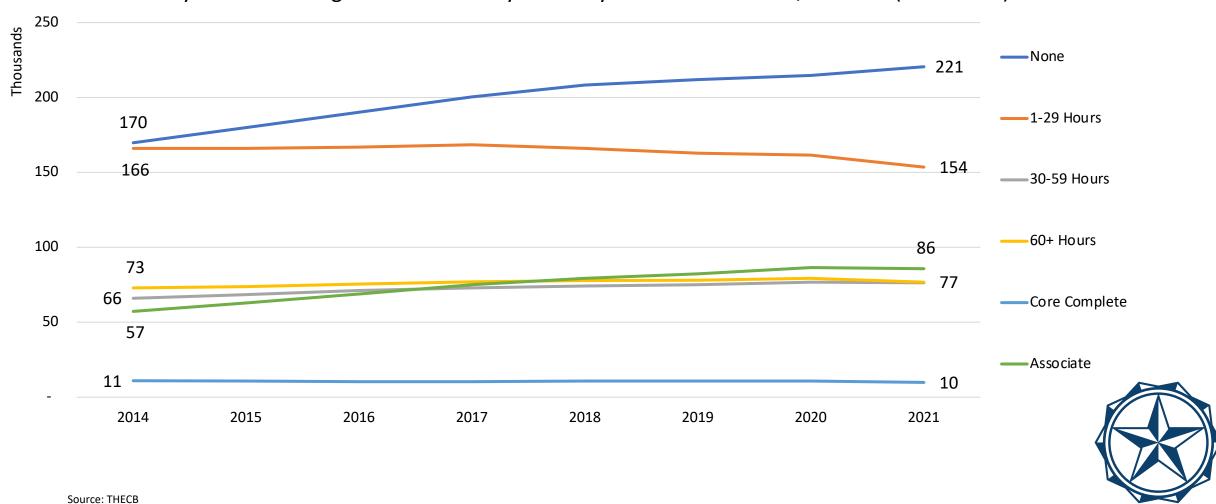
- Over 70% of bachelor's grads have CC credit; 1/3 have >30
- 13.5% of CC full-time students complete a bachelor's in 6 years



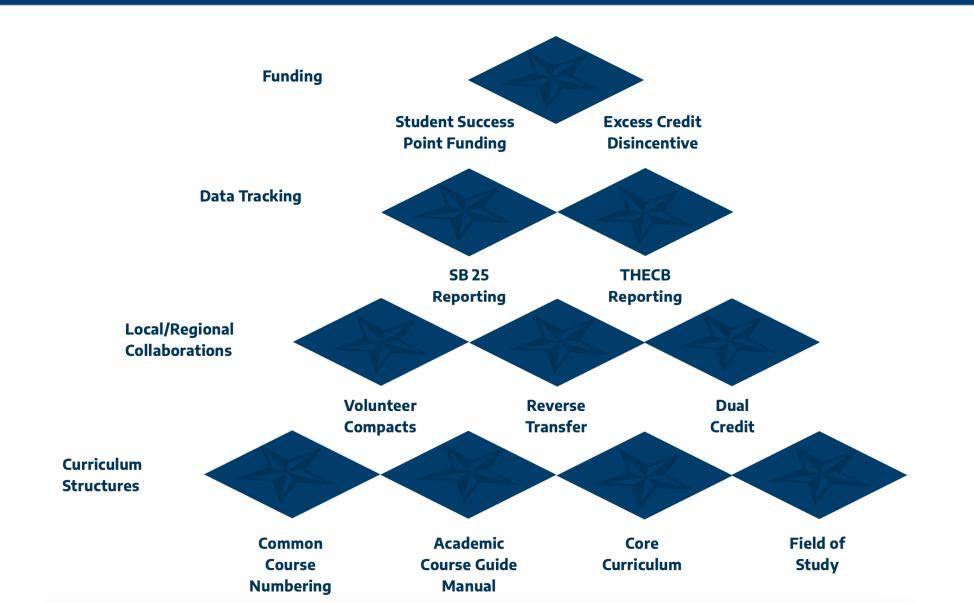


## Texas Transfer Landscape

TX 4yr Public Undergrad Enrollment by Public 2yr Credit Attainment, 2014-21 (thousands)



## Texas Transfer Landscape: Building Block Policies





## Texas Transfer Landscape: Hurdles




- Dispersed and decentralized
- Lack of enforcement
- Incentives mismatch
- Lack of good data



#### **Texas Transfer Survey**

#### Methodology:

- 6 CCs, 5 Pub 4yrs, n~1900
- First semester transfer v. Jan.
   '20 intent to transfer but didn't
- Factors: economic/basic needs, family, attitudinal/goals, administrative, campus services
- Descriptive analysis with confidence testing





#### **Texas Transfer Survey**

#### Findings- Transfers more often:

- Married/partnered (22% v. 6%); older than 26 (59% v. 18%); caregivers (34% v. 19%)
- White, non-Hispanic (35% v. 21%)
- Working for pay (51% v. 34%)
- Saw more post-pandemic care burdens (74% v. 61%)
- Believed bachelor's completers get more respect (67% v. 39%)
- Focused on completion/earnings, not campus life
- Reported more need to contribute to family after graduation (85% v. 77%)
- Reported more urgency to finish as soon as possible (67% v. 56%)
- Had worse basic needs security and felt less supported academically

#### **TAKE-AWAYS**

- Advising matters- that's not changing
- Advisor/policymaker disconnect
- Vital local/regional work
- Labor market insights
  - Texaslaboranalysis.com
  - TexasLMI.com
- Campus life matters to some

#### Questions?

#### Thanks!

## Chris Fernandez, cfernandez@tacc.org Virtual Transfer Advising Institute 5/17/2022

